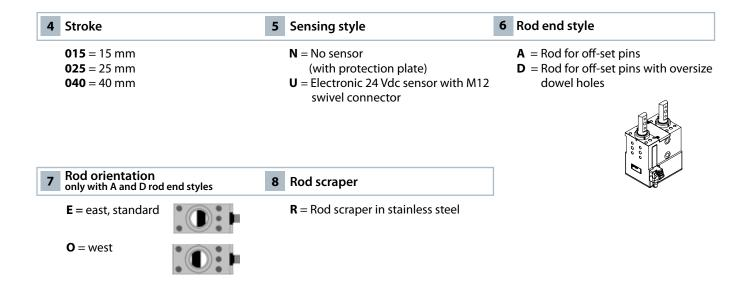


L	С	D	5	0	0	2	5	U	Α	Е	R
	1	2	3	3		4		5	6	7	8

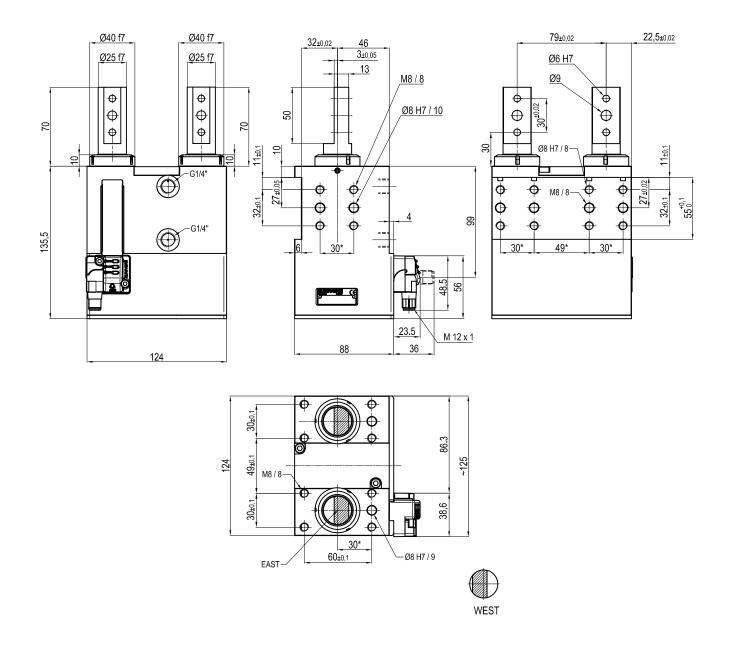
LCD50 Compact retractable locating pin unit with double rod

1 Series	2 Version	3 Size	
LC = Retractable locating pin unit	D = Compact with double rod	50 = Ø 50 mm	





Compact retractable locating pin unit with double rod



Bore Ø	Max. radial thrust	Max. axial thrust at 0.5 MPa	Max. torque	Max. deflection moment	Max. rotating on the rod	Max. deflection angle	Weight
50 mm	150 N	700 N	6 Nm	7.5 Nm	±0.03°	±0.03°	4.7 Kg

* : TOLERANCE BETWEEN DOWEL HOLES ± 0.02, TO SCREW HOLES ± 0.1

Subject to technical modification without notice.

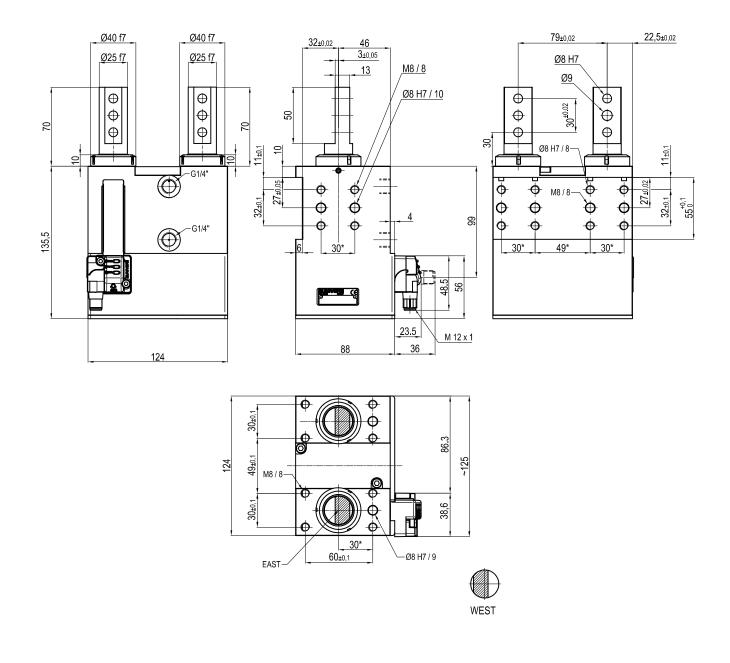
Min./max. operating pressure: 0,4 / 0,8 MPa Operating temperature: 5° + 45° C Strokes in mm.: 15 - 25 - 40

Electronic 24 Vdc sensor with M12 swivel connector t hat can be orientated at 0° or 90°

Protection class: IP 65



Compact retractable locating pin unit with double rod



Bore Ø	Max. radial thrust	Max. axial thrust at 0.5 MPa	Max. torque	Max. deflection moment	Max. rotating on the rod	Max. deflection angle	Weight
50 mm	150 N	700 N	6 Nm	7.5 Nm	±0.03°	±0.03°	4.7 Kg

* : TOLERANCE BETWEEN DOWEL HOLES ± 0.02, TO SCREW HOLES ± 0.1

Subject to technical modification without notice.

Min./max. operating pressure: 0,4 / 0,8 MPa Operating temperature: 5° ÷ 45° C Strokes in mm.: 15 - 25 - 40

Electronic 24 Vdc sensor with M12 swivel connector t hat can be orientated at 0° or 90°

Protection class: IP 65